

















# SA11



Vigo Centre, Birtley Road, Washington, Tyne & Wear, NE38 9DA, U.K. T: +44 (0)845 1400 758 E: sales@snorkellifts.co.uk

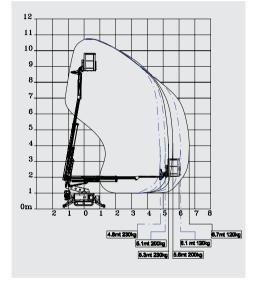
www.snorkellifts.co.uk

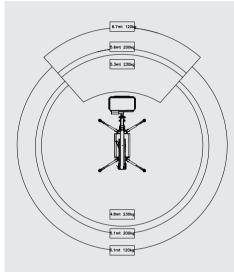


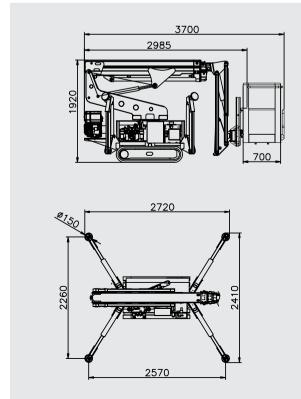
RUTHMANN Italia S.r.I. Via Santa Maria del Piano di Sotto 91 47854 Montescudo (RN) - ITALY Phone. +39 0541 756872 - Fax +39 0541 729800 info@ruthmann.it - www.ruthmann.it info@bluelift.it - www.bluelift.it

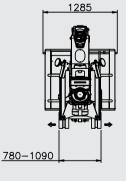














#### **Equipment standard**

- Quickly removable aluminum basket
- i-Performing electric pump (patented) with auto Start/Stop system
- 110 or 230V power outlet in basket
- Cable remote control with interactive and multi-lingual display
- Moment limiting device
- Automatic center position of turret
- Proportional and simultaneous electro-hydraulic controls
- Proportional track drive with hydraulic breaking system
- · Driving Lateral slope alarm with safety stop
- Driving possible with jib boom raised (with selector)
- Interblock outriggers/booms
- Emergency push-button with engine stop
- Simple Emergency lowering procedure
- Hand pump for the emergency lowering of platform
- · Covers on outrigger cylinder's piston rod, oil tank and emergency controls
- · Modem connection plug for diagnosis/software upgrading in remote
- · Produced according to EN280 norm and international safety regulation

### **Optional**

- Basket rotation\*
- · Radio remote control
- · Self Stabilizing System
- Air/Water tube
- Petrol engine HONDA iGX with automatic RPM control and Automatic START & STOP
- Diesel engine HATZ 1B40 with automatic RPM control and Automatic START & STOP
- 110V power
- · No-marking crawlers
- · Track width adjusting system\*
- Double drive speed system with safety control
- BlueLithium option
- Go-Home function
- · Custom paint work

\*This option increase the overall weight of platform

#### Subject to change without notice

## **SA11**

Working height, max. 10.8 m 6.7 m/120 kg Horizontal outreach, max 5.6 m/200 kg 5.3 m/230kg 230 kg Basket capacity

Basket dimension  $1.3 \, \text{m} \, \text{x} \, 0.7 \, \text{m} \, \text{x} \, 1.1 \, \text{m}$ Turret rotation 340° Overall weight 1375 kg Travel speed 1,5 km/h Gradeability, max. 28%

Honda GX390 Combustion engine 230V - 2,2 kW Electric motor